AgileAssets Fleet Management System

>>> Training

Himanshu Waikar, AgileAssets Inc. Johnny Urias, RFD & Associates Pascal Laumet, PhD, AgileAssets Inc.



Training Components

- Introduction
- Overview AgileAssets Fleet System
- Chain of Events
- Training Organization
- Hands-on Training



AgileAssets® Asset Management Suite

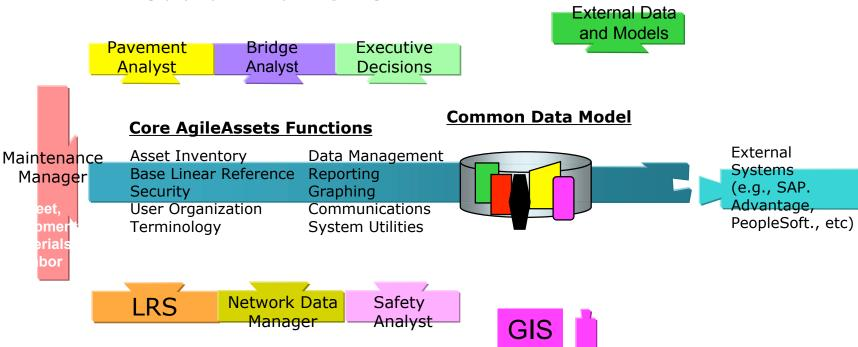
- Comprehensive Transportation Asset Management
- Centered around a core functionality set
- Asset Manager Modules:
 - ☐ *Agile***Assets**® Foundation
 - ☐ Agile Assets® Asset Data Manager
 - ☐ *AgileAssets*® Network Manager
 - ☐ *Agile***Assets**® Maintenance Manager
 - ☐ *AgileAssets*® Fleet Manager
 - ☐ *AgileAssets®* CIP Manager
 - ☐ *AgileAssets*® Pavement Analyst
 - ☐ *AgileAssets*® Bridge Analyst
 - ☐ *AgileAssets®* Safety Manager
 - ☐ *Agile***Assets**® Mobile





AgileAssets® Asset Management Suite

Modular Framework





AgileAssets® Suite Key Features

- Zero-Footprint, Web-based System
- All Transportation Assets
- Agency-specific models
- Integrated Asset & Maintenance Management
- Integrated GIS Mapping Capabilities
- Secure and scalable to thousands of users
- Easy-to-use with Sophisticated Analysis
- Powerful reporting tools

















AgileAssets® Asset Management Suite

End User

Presentation Tier

- Ajax enabled Web Browser
- Zero Footprint, Platform Independent





Logic Tier

- J2EE Java Application Server
- Flexible, Scalable
- Platform Independent





Database Tier

- Oracle 10g or greater
- Proven Performance
- Industry Leader









Fleet Management System

Goals:

- Centralize all State Fleet Data
- Facilitate Data Access and Dissemination
- Facilitate Acquisition, Maintenance, and Monitoring
- Easy and Efficient Reporting

Bottom Line: "Fleet Managed Efficiently"



Fleet Management - Topics

•

- User Management
- Equipment Inventory Management
- Preventive Maintenance Management
- Repair Order Management
- Usage and Fuel Tracking
- Resource Management
 - Material
 - Labor
- Batching
- Reports





FMS - Modular Approach

System Module

Resources Module

Fleet Management Module

FMS – System Module

- CPA
 - Security Profile Definitions
 - User Management
 - Administrative Units (Agencies locations)
 - System Configuration (tables, columns, menus, labels, window titles)
 - System Jobs
- Agencies
 - Agency User Management
 - Batching



FMS - Resources Module

- CPA
 - Labor Class Codes
 - Material Class Codes
- Agencies
 - Labor Inventory Management
 - Material Inventory Management (Acquisition, transfer, corrections, reconciliations)





FMS – Fleet Management Module

- CPA
 - Equipment Class Codes
 - PM by Class Code
 - All lists for dropdowns
 - Equipment Inventory (waivers)
 - Equipment Inquiry
 - Monitoring
 - Reports

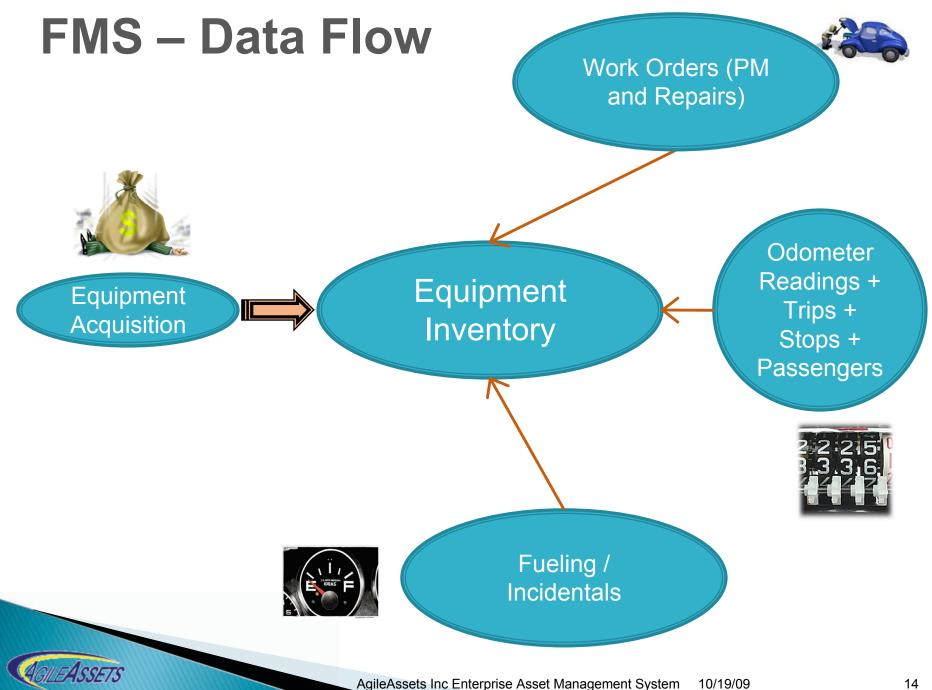
Fleet Management Module



FMS – Fleet Management Module

- Agencies
 - Equipment Acquisition
 - Inventory Management
 - PM by Equipment
 - Repair Orders
 - Usage Tracking (odometer reading)
 - Fuel/Incidentals
 - Accidents
 - Equipment Inquiry
 - Motorpool
 - Reports



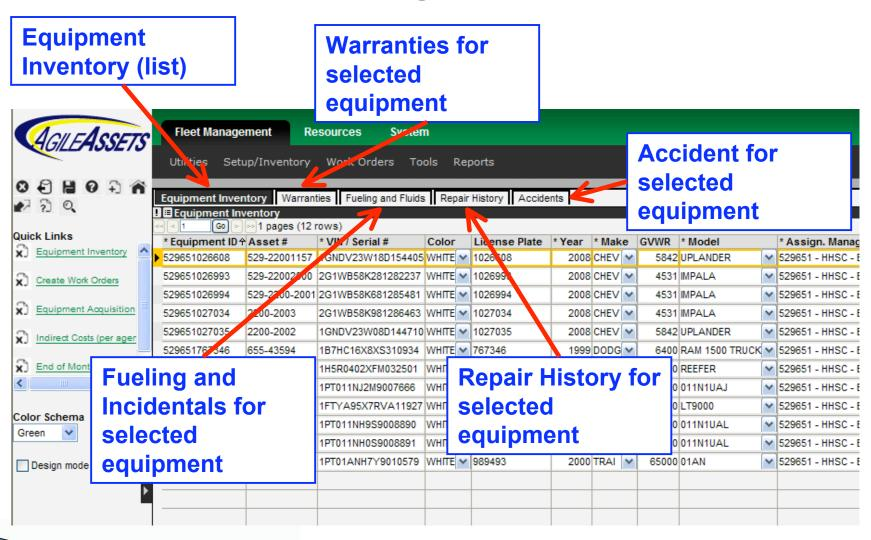


Equipment Inventory Management

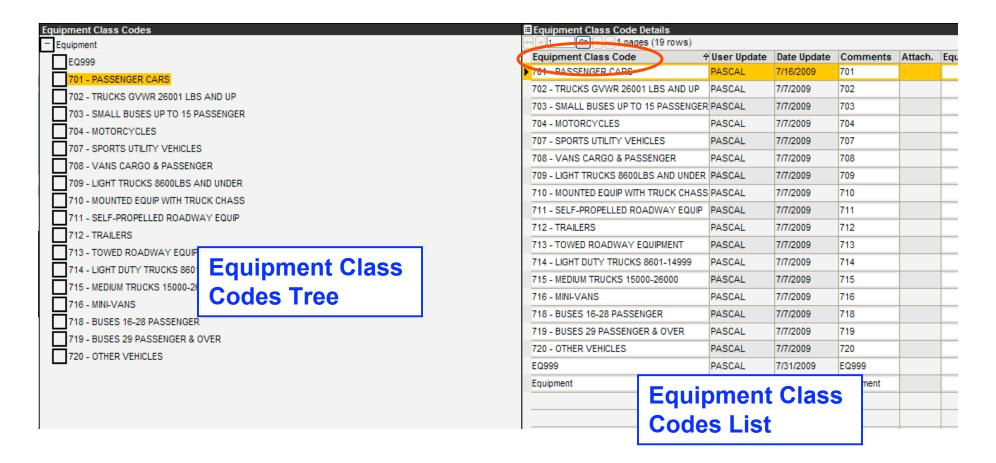
- Equipment Inventory
 - Attribute data
 - Id Number, Class, Status, Location, Department, Plate, Make, Model, Year, Meter, Vin, Cost, Purchase Date, etc
 - Warranties
 - Manufacturer warranties, Parts warranties
 - Repair History
 - Repair transactions
 - Fueling transactions
 - Accidents



Equipment Inventory Window



Equipment Class Codes



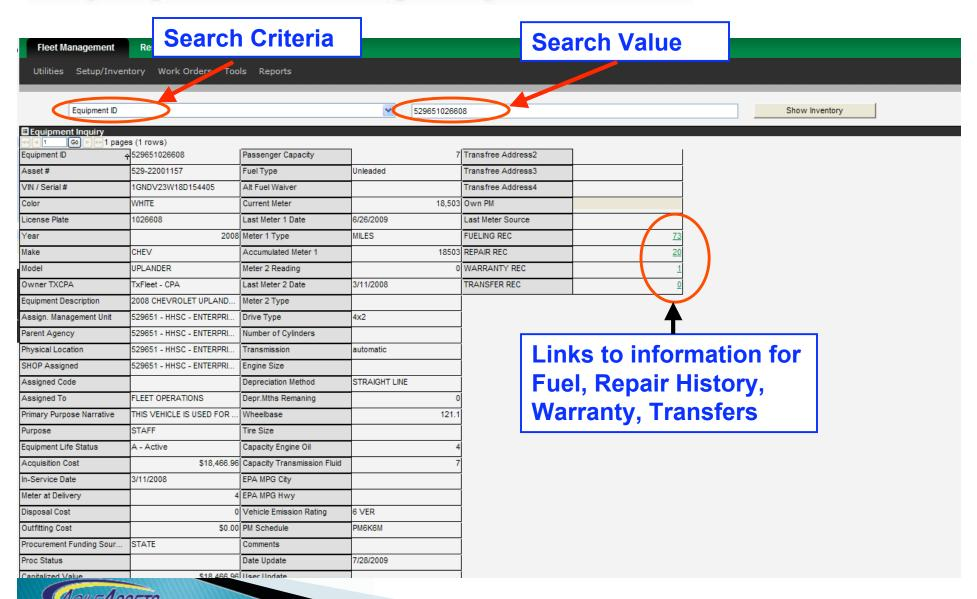
Equipment Inventory - Warranties

- Warranty Setup Triggers
 - By Mileage
 - By Days
 - By Mileage and Days





Equipment Inquiry



Equipment Repair History

_	ory Warranties F	ueling and Fluts Repair History Accidents						
Equipment Re	pair History - l∞1 pages (33 rows							
Equipment ID	Completion Date +		Current Meter	Repair Vendor	Activity	Labor Cost (\$)	Material Cost (\$)	Comments
▶ 529651026608	5/7/2009	529651 - HHSC - ENTERPRISE FLEET MNGMT-2009-10	47527		MONTHLY SAFETY/CLEANING	\$7.00		CAR WASH
529651026608	5/7/2009	529651 - HHSC - ENTERPRISE FLEET MNGMT-2009-10	47527		MONTHLY SAFETY/CLEANING	\$9.59	\$0.00	CAR WASH
529651026608	5/6/2009	529651 - HHSC - ENTERPRISE FLEET MNGMT-2009-10	43187		PM SERVICE B	\$20.00	\$13.99	РМ В
529651026608	4/13/2009	529651 - HHSC - ENTERPRISE FLEET MNGMT-2009-93	5078		MONTHLY SAFETY/CLEANING	\$7.00		CAR WASH
529651026608	4/13/2009	529651 - HHSC - ENTERPRISE FLEET MNGMT-2009-93	5078		MONTHLY SAFETY/CLEANING	\$9.59	\$0.00	CAR WASH
529651026608	4/1/2009	529651 - HHSC - ENTERPRISE FLEET MNGMT-2009-10	04124		MONTHLY SAFETY/CLEANING	\$7.00		
529651026608	4/1/2009	529651 - HHSC - ENTERPRISE FLEET MNGMT-2009-10	04124		MONTHLY SAFETY/CLEANING	\$9.59	\$0.00	CAR WASH
529651026608	3/16/2009	529651 - HHSC - ENTERPRISE FLEET MNGMT-2009-10	01300		PM SERVICE B	\$20.00	\$34.48	PM B LUBE C
529651026608	3/3/2009	529651 - HHSC - ENTERPRISE FLEET MNGMT-2009-88	1098		MONTHLY SAFETY/CLEANING	\$7.00		CAR WASH
529651026608	3/3/2009	529651 - HHSC - ENTERPRISE FLEET MNGMT-2009-88	1098		MONTHLY SAFETY/CLEANING	\$9.59	\$0.00	CAR WASH
529651026608	3/3/2009	529651 - HHSC - ENTERPRISE FLEET MNGMT-2009-10	00347		MONTHLY SAFETY/CLEANING	\$9.59	\$0.00	CAR WASH
529651026608	3/3/2009	529651 - HHSC - ENTERPRISE FLEET MNGMT-2009-10	00347		MONTHLY SAFETY/CLEANING	\$7.00		CAR WASH
529651026608	1/14/2009	529651 - HHSC - ENTERPRISE FLEET MNGMT-2009-99	1944		MONTHLY SAFETY/CLEANING	\$7.00		CAR WASH
529651026608	1/14/2009	529651 - HHSC - ENTERPRISE FLEET MNGMT-2009-99	1944		MONTHLY SAFETY/CLEANING	\$0.50	\$0.00	CAR WASH
529651026608	11/26/2008	529651 - HHSC - ENTERPRISE FLEET MNGMT-200	ahor co	et ma	terial cost	eumma	arv	CAR WASH
529651026608	11/26/2008	529651 - HHSC - ENTERPRISE FLEET MNGMT-200	aboi co	Si, illa	terial cost	Summe	\$0.00	CAR WASH
529651026608	11/7/2008	529651 - HHSC - ENTERPRISE FLEET MNGMT-200	ind othe	r infor	mation for	pach		CAR WASH
529651026608	11/7/2008	529651 - HHSC - ENTERPRISE FLEET MNGMT-200	ind othic	1 111101		Cucii	\$0.00	CAR WASH
529651026608	11/7/2008	529651 - HHSC - ENTERPRISE FLEET MNGMT-200	epair se	rvice			\$24.19	PM A 2
529651026608	10/10/2008	529651 - HHSC - ENTERPRISE FLEET MNGMT-200	- pa 					CAR WASH
529651026608	10/10/2008	529651 - HHSC - ENTERPRISE FLEET MNGMT-2008-97	9778		MONTHLY SAFETY/CLEANING	\$9.59	\$0.00	CAR WASH
529651026608	10/8/2008	529651 - HHSC - ENTERPRISE FLEET MNGMT-2008-98	2165		MONTHLY SAFETY/CLEANING	\$8.00	\$0.00	CAR WASH

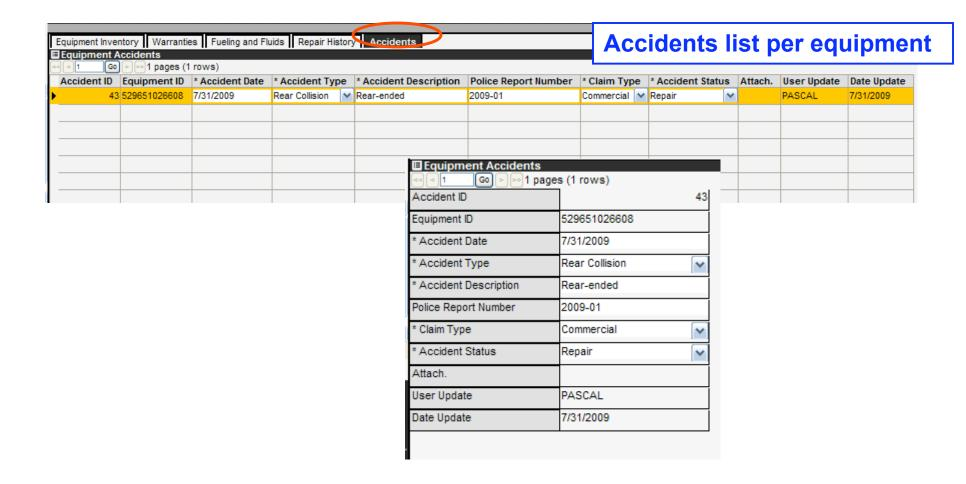


Fueling and Incidental Transactions

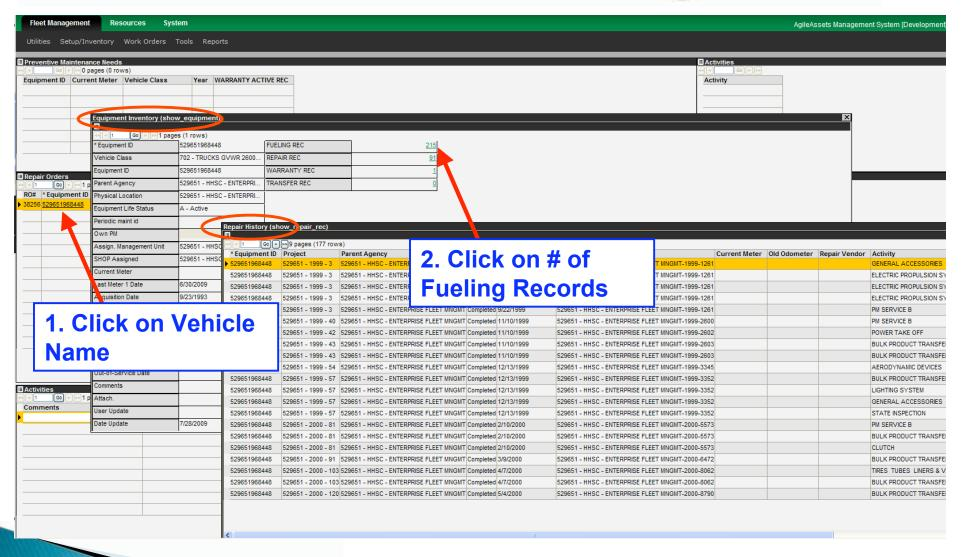
Equipment Invento	ory Warrantes Fuelin	ng a	and Fluids	Rep ir Hist	ory Acc	idents						
Equipment Fue												
Equipment ID	* Fuel Type / Incidental	s	* Date +	* Amount	Rate (\$)	* Cost (\$)	* Source	Tank Name	Method of Payment	Comments	Current Meter	U
529651026608	Unleaded	~	6/26/2009	11	2.684	\$29.52	~	~	~	1026608	18,503	3
529651026608	Unleaded	~	6/24/2009	10.012	2.516	\$25.19	~	~	~	1026608	0	0
529651026608	Unleaded	~	6/23/2009	14.183	2.536	\$35.97	~	~	~	1026608	0	0
529651026608	Unleaded	~	6/18/2009	21.12	2.7	\$57.02	~	~	~	1026608	0	0
529651026608	Unleaded	v	6/11/2009	9.2	2.684	\$24.69	~	~	~	1026608	17,014	4
529651026608	Unleaded	~	6/10/2009	12.5	2.684	\$33.55	~	~	~	1026608	16,804	4
529651026608	Unleaded	v	6/9/2009	11.55	2.577	\$29.76	~	~	~	1026608	0	0
529651026608	Unleaded	v	6/4/2009	14.5	2.365	\$34.29	~	~	~	1026608	16,564	4
529651026608	Unleaded	v	5/20/2009	10.3	2.365	\$24.36	~	~	~	1026608	16,273	3
529651026608	Unleaded	~	5/20/2009	12.295	2.233	\$27.46	~	~	~	1026608	16,068	8
529651026608	Unleaded	~	5/15/2009	23	2.365	\$54.40	~	~	~	1026608	15,749	Э
529651026608	Unleaded	~	5/7/2009	13.5	2.079	\$28.07	~	~	~	1026608	15,329	Э
529651026608	Unleaded	~	4/30/2009	13.8	2.079	\$28.69	~	~	~	1026608	15,045	5
529651026608	Unleaded	~	4/28/2009	14.131	1.765	\$24.94	~	~	~	1026608	14,760	0
529651026608	Unleaded	~	4/23/2009	10.8	2.079	¢22.45	v	v	v	1026608	14,428	3
529651026608	Unleaded	~	4/20/2009	12.4	2.079		II hit	_hv_hi	t fueling	and [14,209	9
529651026608	Unleaded	~	4/18/2009	15	1.824			-by-iii	trueinig	and	14,077	7
529651026608	Unleaded	~	4/13/2009	11.9	1.925	⊟ In	cide	ntals	transacti	ons 🗀	13,626	ò
529651026608	Unleaded	~	4/8/2009	14.881	1.806			14			13,383	3
529651026608	Unleaded	~	4/1/2009	17.7	1.925	- re	pos	itory			13,051	1
529651026608	Unleaded	~	3/31/2009	6.867	1.752	\$12.03	~	*	·	1026608	13,003	3
529651026608	Unleaded	~	3/25/2009	15.4	1.925	\$29.65	~	~	~	1026608	13,527	7
529651026608	Unleaded	~	3/10/2009	8.3	1.958	\$16.25	~	~	~	1026608	12,221	1
529651026608	Unleaded	~	3/3/2009	11.6	1.958	\$22.71	~	~	~	1026608	12,019	Э
529651026608	Unleaded	~	2/24/2009	7	1.959	\$13.71	~	~	~	1026608	11,773	3
529651026608	Unleaded	v	2/18/2009	9	1.958	\$17.62	~	~	~	1026608	11,614	4



Equipment Accidents

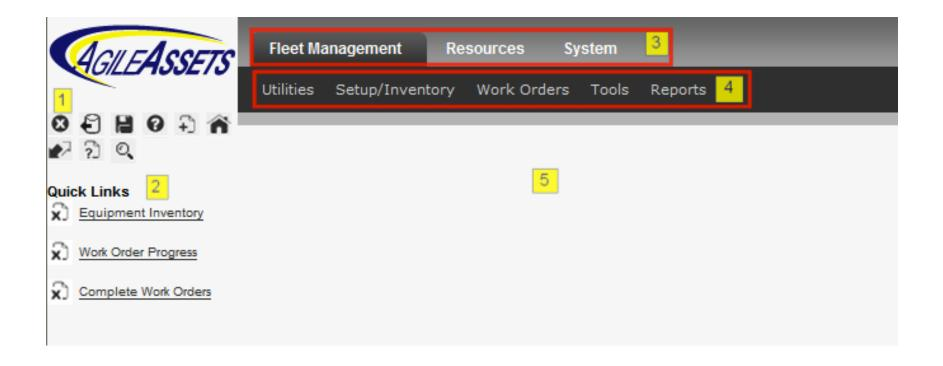


Hot Link Based Data Navigation





FMS – Basic Navigation





FMS - Ownership

All the data is "owned":

- CPA: Owns all the data can see everything
- Parent Agency: agency that owns the equipments
- Physical Location: agency where the equipment is physically located
- Assigned Management Unit: agency/location that is assigned this equipment
- Shop Assigned: agency/location that will handle repairs on this vehicle

* Assign. Management Unit	529651 - HHSC - ENTERPR
* Parent Agency	529651 - HHSC - ENTERPR
* Physical Location	529651 - HHSC - ENTERPR
* SHOP Assigned	529651 - HHSC - ENTERPR



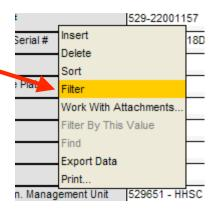
FMS – Tips

A few interesting capabilities:

Context-based Help



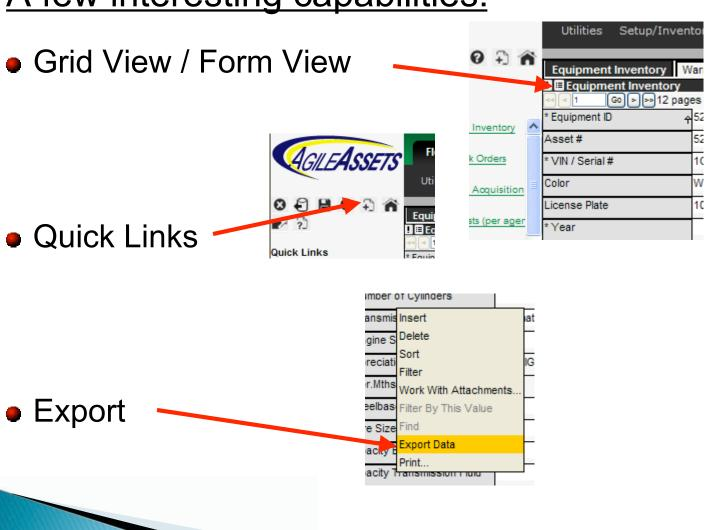
Filter (in any data window)





FMS – Tips

A few interesting capabilities:



Reports

Powerful ad-hoc reporting:

Standard (tabular) Reports



14(a). Total Mileage by Purpose

7/31/2009 17:49:47

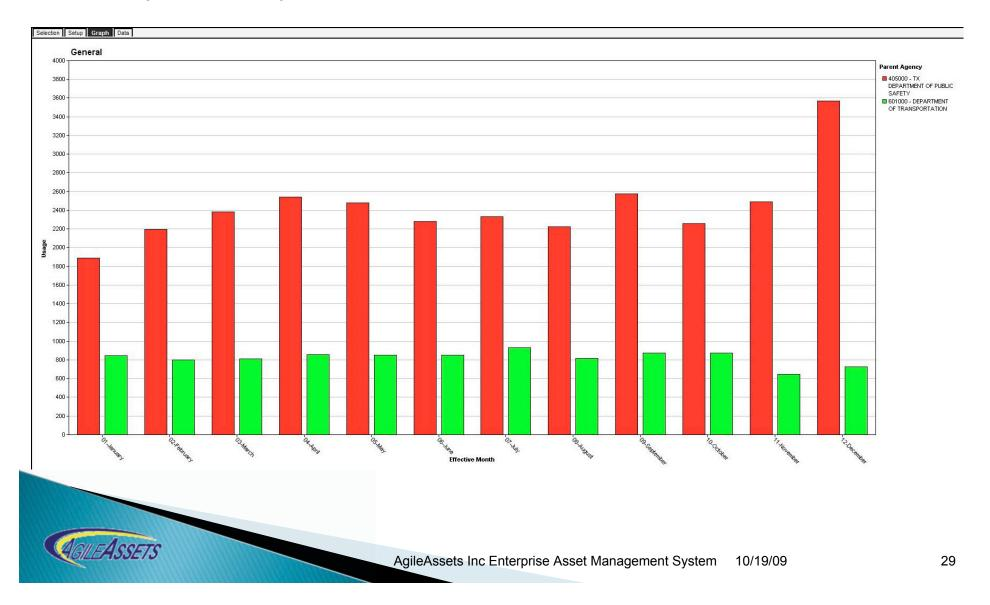
Purpose	Vehicle Class	Current Meter
CLIENT	701 - PASSENGER CARS	14,135,620
CLIENT	702 - TRUCKS GVWR 26001 LBS AND UP	1,884,481
CLIENT	703 - SMALL BUSES UP TO 15 PASSENGER	2,577,230
CLIENT	707 - SPORTS UTILITY VEHICLES	3,624,998
CLIENT	708 - VANS CARGO & PASSENGER	55,138,844
CLIENT	709 - LIGHT TRUCKS 8600LBS AND UNDER	4,175,426
CLIENT	710 - MOUNTED EQUIP WITH TRUCK CHASS	446,873
CLIENT	714 - LIGHT DUTY TRUCKS 8601-14999	2,086,244
CLIENT	715 - MEDIUM TRUCKS 15000-26000	16,062
CLIENT	716 - MINI-VANS	19,192,174
CLIENT	718 - BUSES 16-28 PASSENGER	5,510,327
CLIENT	719 - BUSES 29 PASSENGER & OVER	17,906,096
CLIENT	720 - OTHER VEHICLES	2,595

Total for CLIENT: 126,696,970



Reports

Graphical Reports



Reports

Customized:

Canned and Configured Reports (with parameters)

Infrastructure Asset
Management System

Agencies Annual Report

Date:07/31/2009
Time:5.54 PM

		Exempt		Non-Exempt		t
Agency	2007	2008	Change	2007	2008	Change
302000 - ATTORNEY GENERAL	57	58	2 %	28	28	0 %
303000 - TX FACILITIES COMMISSION				122	121	-1 %
304000 - COMPTROLLER OF PUBLIC ACCOUNTS				17	19	12 %
305000 - GENERAL LAND OFFICE	43	46	7 %	42	46	10 %
306000 - STATE LIBRARY & ARCHIVES COMMI				6	6	0 %
307000 - SECRETARY OF STATE				1	1	0 %
313000 - DIR TELECOMMUNICATIONS				10	10	0 %
320000 - TX WORKFORCE COMMISSION				16	15	-6 %
362000 - TX LOTTERY COMMISSION				2	2	0 %
401000 - ADJUTANT GENERAL	1	1	0 %	39	51	31 %
405000 - TX DEPARTMENT OF PUBLIC SAFETY	3,173	3,724	17 %	195	220	13 %
452000 - TX DEPT OF LICENSING & REGULAT				2	2	0 %
454000 - TX DEPARTMENT OF INSURANCE	57	53	-7 %	7	7	0 %
455000 - RAILROAD COMMISSION	239	234	-2 %	17	13	-24 %




Questions





Let's Train





Hands On Training

Goals:

- Discover the system
- Learn the System
- Become the Expert
- Train other people back in your agencies



Hands On Training

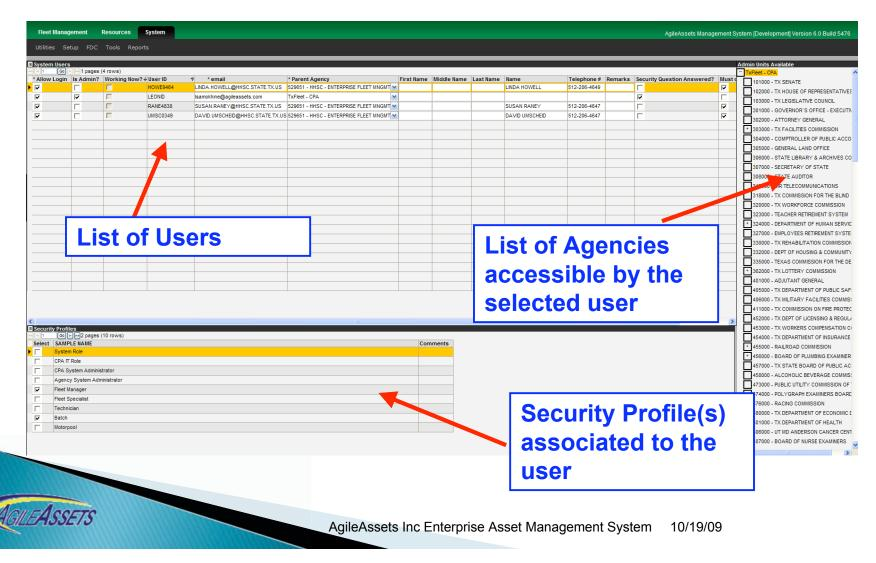
How:

- Trainer Presents the Topic 2 minutes
- Trainer Demonstrate the Capability 5 minutes
- You do it many times over!!! 20 to 30 minutes
- Questions on the Topic 5 mimutes
- Next Topic



1 - User Management

Agencies System Administrators manage their users.



1 - User Management

- System > Utilities > User Names and Access
- Getting Started Tutorial pp. 6-9

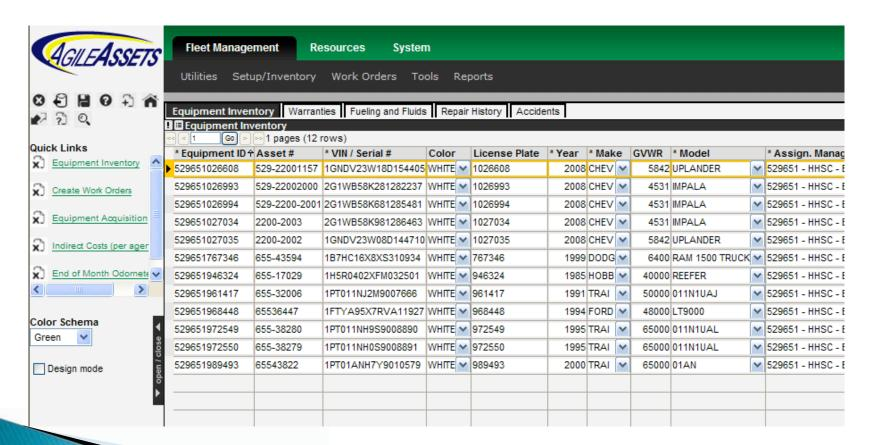
Exercise:

- Find your users
- Define the locations that he(they) can access
- Define their security profiles
- Create 2 new users (access and security profile)
- Reset the password of your user(s)
- Allow (or block) one of your users to login.
- Force one of your users to reset his password.



2 - Equipment Inventory

 Displays all the equipments the selected agency (during login) owns or is assigned



10/19/09

2 - Equipment Inventory

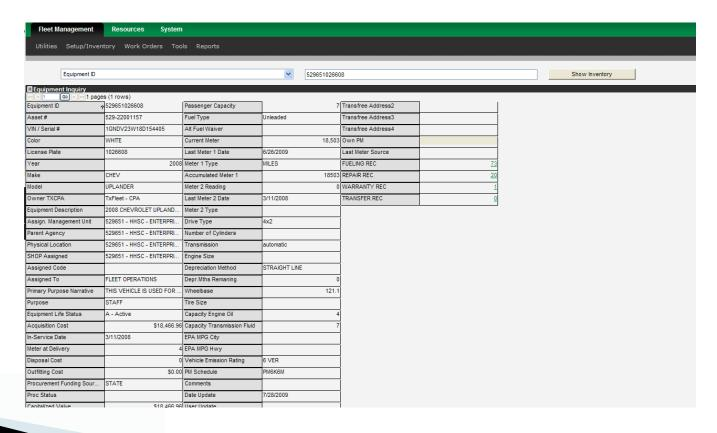
- Fleet Management > Setup/Inventory > Equipment Inventory > Equipment Inventory
- Getting Started Tutorial pp. 46-50

- Review your equipments
- Select an equipment and edit the data (Required fields)
- Display a specific equipment in Form view
- Use the Filter (right-click)
- Export the data (right-click)
- Print the data (in grid or form view) (right-click)
- Click on the hyperlinks (Fuel Types, Transfer History, etc...)



3 - Equipment Inquiry

- Allows for a quick search (across all agencies)
 - Search Criteria
 - Search Value





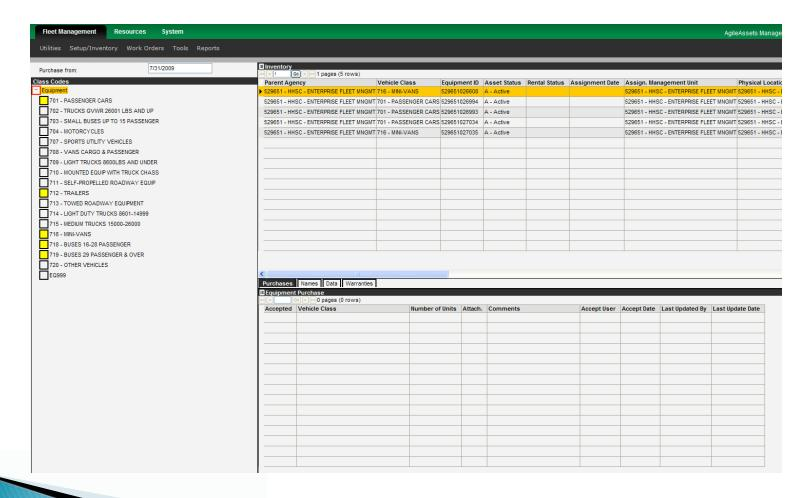
3 - Equipment Inquiry

- Fleet Management > Setup/Inventory > Equipment Inquiry
- Getting Started Tutorial pp. 50-51
 - Exercise:
 - Look for a specific equipment
 - Change your search criteria (Asset #)
 - Use Wildcards (%) in your search value



4 - Equipment Acquisition

Allows for acquiring new vehicles





4 - Equipment Acquisition

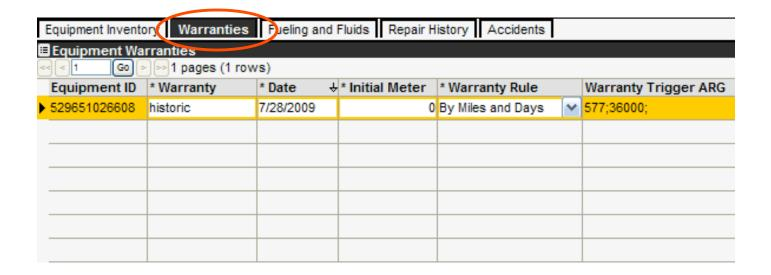
- Fleet Management > Setup/Inventory > Equipment Acquisition
- Getting Started Tutorial pp. 51-52

- Acquire one 701 Passenger Car
- Acquire three 716 Mini-Van
- Verify that equipments are added to the Inventory
- Define fuel types for acquired vehicles in Equipment Inventory window.



5 - Equipment Warranties

 Allows you to review/define warranties for the selected equipment and its associated parts.



5 - Equipment Warranties

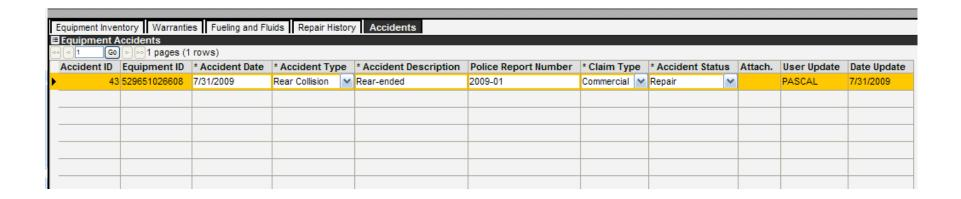
- Fleet Management > Setup/Inventory > Equipment Inventory > Equipment Inventory
- Getting Started Tutorial pp. 47-48

- Select a vehicle
- Review warranty data
- Enter 5 new warranties on various equipments



6 - Equipment Accidents

 Allows for recording accidents involving your equipments (and then later associate them to repair orders if desired)



6 - Equipment Accidents

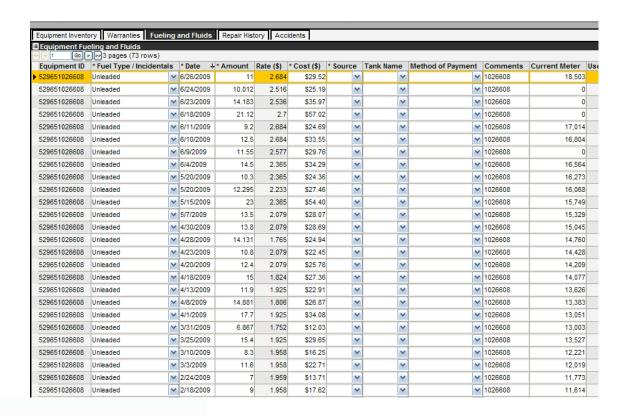
- Fleet Management > Setup/Inventory > Equipment Inventory > Equipment Inventory
- Getting Started Tutorial pp. 50

- Select a vehicle
- Enter 2 accidents on an equipment
- Enter one accident on at least 5 different vehicles



7 - Fueling and Incidentals

 Allows for capturing hit-by-hits transactions for fueling or incidental.





7 - Fueling and Incidental

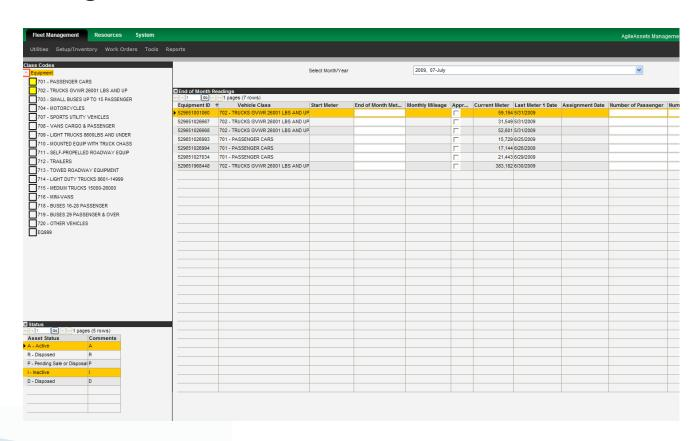
- Fleet Management > Setup/Inventory > Equipment Inventory > Equipment Inventory
- Getting Started Tutorial pp. 48-49

- Select a vehicle
- Enter several fueling transactions
- Enter several Incidental transactions
- Enter at least one internal fuel transaction (by selecting an internal tank)



8 - End of Month Odometer Readings

Allows for capturing end-of-month meter readings





8 - End of Month Odometer Readings

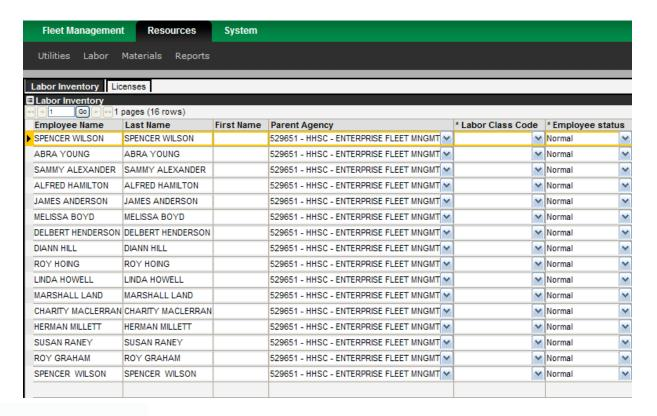
- Fleet Management > Setup/Inventory > Equipment Inventory > Equipment Inventory
- Getting Started Tutorial pp. 55-56

- Select all vehicle class
- Select vehicle life status
- Select month (May 2009)
- Enter meter reading
- Approve
- Select next month (June 2009)
- Enter readings
- Approve



9 - Resources - Labor Inventory

 Allows to manage in-house resources to be used with in-house repairs





9 - Resources - Labor Inventory

- Resources > Labor > Inventory > Labor Inventory
- Getting Started Tutorial pp. 57-58
- Exercise:
 - Review list of employees
 - Add 2 new employees
 - Add licenses to at least 2 employees



10 - Resources - Material Inventory

 Allows for reviewing the material inventory available owned by your agency (or its children)





10 - Resources - Material

- nventory

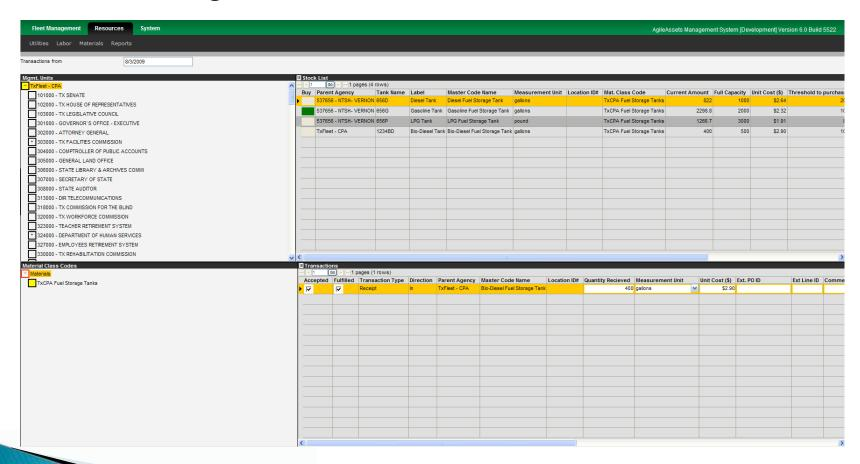
 Resources > Material > Inventory > Material Inventory
 - Getting Started Tutorial pp. 59-63

- Review list of materials (for agency and children agencies)
- Review the Historical Transactions for a specific stock.
- Review the Full Quantity for your stocks.



11 - Resources - Material Management

 Allows for acquiring, receiving, transferring and correcting materials.





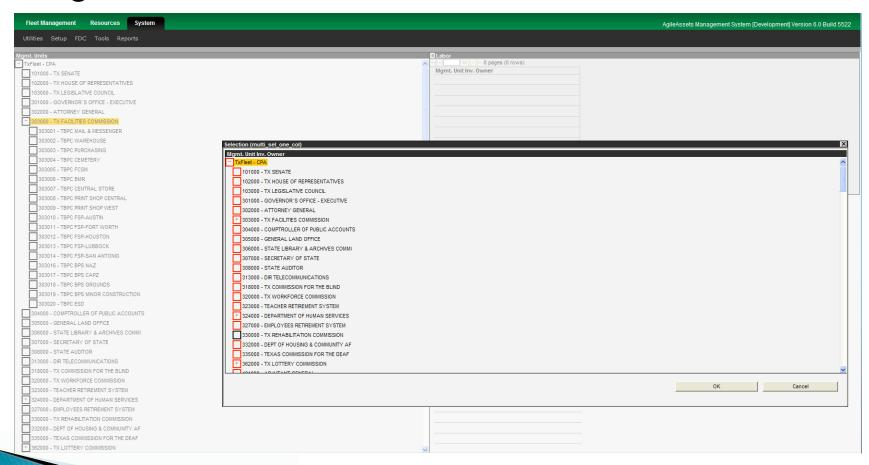
11 - Resources - Material Management

- Resources > Material > Inventory > Material Management
- Getting Started Tutorial pp. 64-69
- Exercise:
 - Review list of materials (for your agency and other agencies)
 - Receive 2 new materials stock (for Fuel and BioDiesel). (List of Fuel Storage Tanks + Material Management + Material Inventory).
 - Receive more fuel into 3 existing stock.
 - Make a correction on 2 existing stock.
 - Withdraw material from an existing stock.
 - Review history in Material Inventory Window.



12 - Resources - Sharing

 Allows to share Labor resources between Agencies





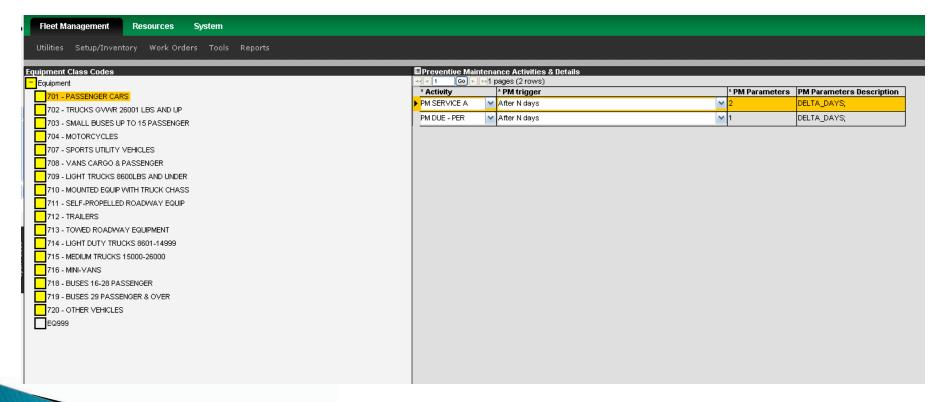
12 - Resources - Sharing

- System > Setup > Resource Sharing
- Getting Started Tutorial pp. 14-16
- Exercise:
 - Allow your agency to use resources from another agency.



13 - PM Setup - by Vehicle Class

 Allows for defining the PM setup per Vehicle Class (activities, frequencies) – setup and maintained by CPA.





10/19/09

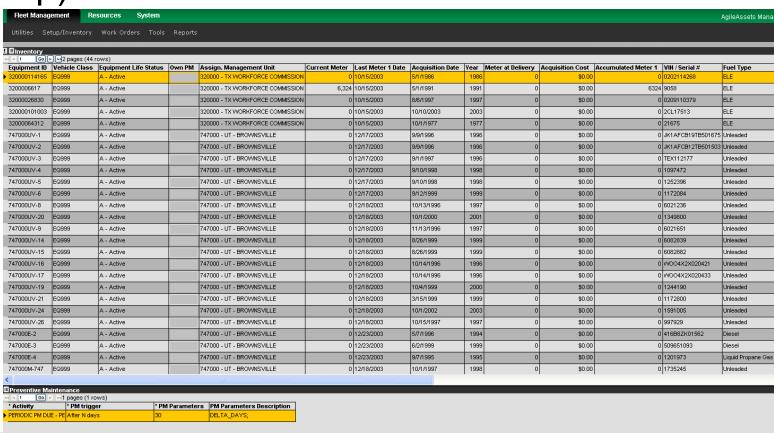
13 - PM Setup - By Vehicle Class

- Fleet Management > Setup/Inventory > Equipment Inventory > PM by Class Code
- Getting Started Tutorial pp. 18-21
- Exercise:
 - Review list of defined PM activities and frequencies by Vehicle Class Codes.



14 - PM Setup - By Individual

Vehicle Allows for defining the PM schedule for an individual equipment (overwrite of Vehicle Class setup).





14 - PM Setup - By Individual Vehicle

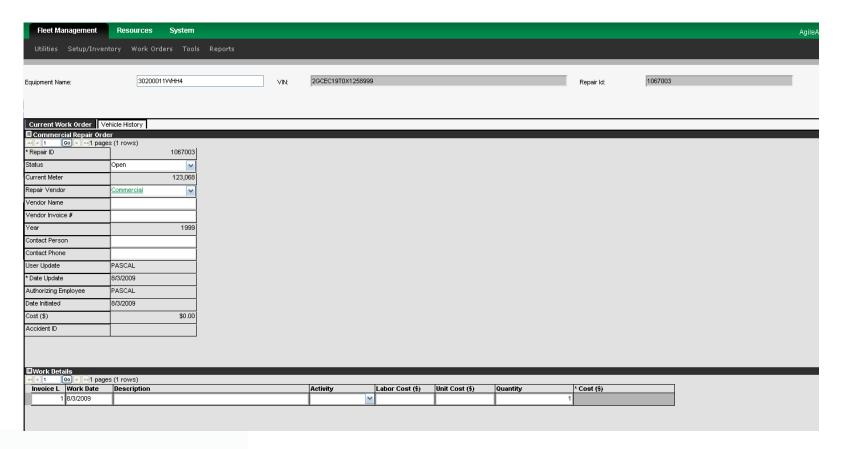
- Fleet Management > Setup/Inventory > Equipment Inventory > PM by Inventory
- Getting Started Tutorial pp. 21-25

- Select a vehicle in your inventory, review the activities recommended by Vehicle Class
- Overwrite Parent PM Setup and define it's own schedule.
- Repeat for 4 equipments with several activities and trigger types



15 - Repair Orders - Commercial / Inter-Agency

 Allows for Capturing Commercial Repair and Inter-Agency repair orders





15 - Repair Orders - Commercial / Inter-Agency

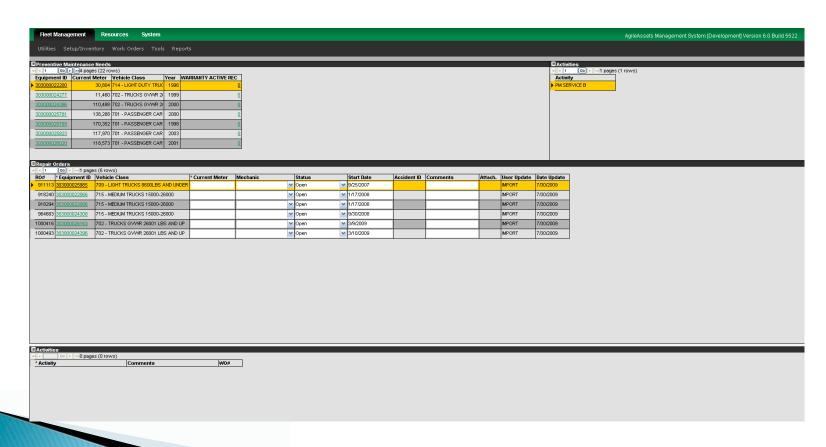
- Fleet Management > Work Orders > Commercial / Inter-Agency Work Orders > Create Work Orders
- Getting Started Tutorial pp. 29-30
- Fleet Management > Work Orders > Commercial / Inter-Agency Work Orders > Complete Work Orders
- Getting Started Tutorial pp. 40-43

- Create 2 Commercial Repair Orders on one equipment
- Create 2 Commercial Repair Orders on different equipments
- Create 2 Inter-agency Repair Orders
- Complete the 4 created repair Orders



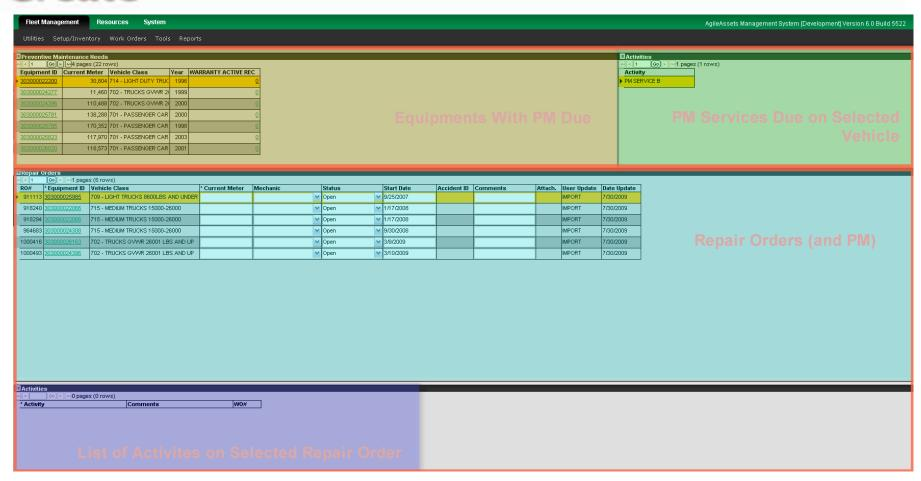
16 - Repair Orders - PM or In-house -

 Create
 Allows for creating PM repair orders or normal repair order using in-house resources (and commercial if necessary)





16 - Repair Orders - PM or In-house - Create



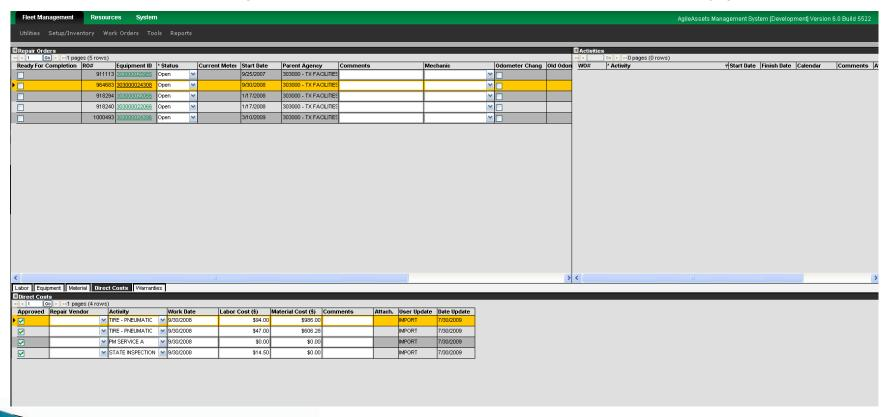
16 - Repair Orders - In-house and PM - Create

- Fleet Management > Work Orders > In-house Work Orders > Create Work Orders
- Getting Started Tutorial pp. 26-29
- Exercise:
 - Create 2 repair order for vehicles with PM due
 - Create 2 normal orders on 2 vehicles (with multiple activities)



17 - Repair Orders -In-house - Progress

 Allows for capturing activity details on PM repair orders or normal repair order using in-house resources (and commercial if necessary)



10/19/09

17 - Repair Orders - In-house - Progress

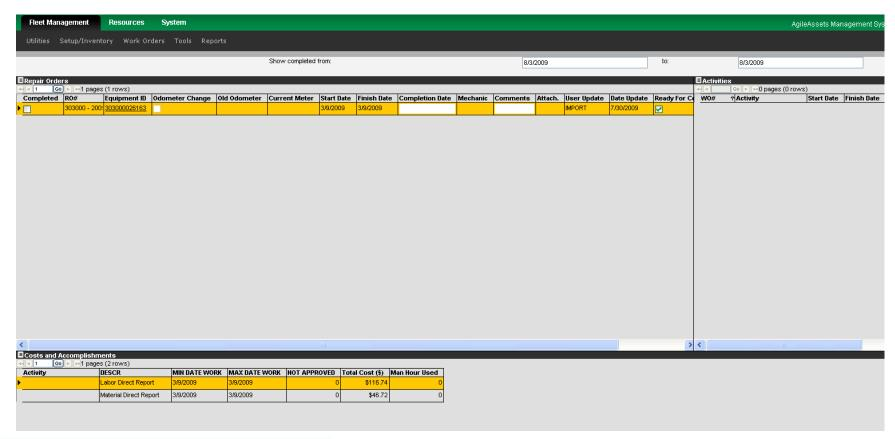
- Fleet Management > Work Orders > In-house Work Orders > Work Orders Progress
- Getting Started Tutorial pp. 31-36

- Capture activity details on the Work Orders created previously in the Direct Costs Tab
- If you have in-house labor resources, capture in-house labor utilization on at least 1 work order.
- Approve work orders daycards
- Make the work orders ready for completion



18 - Repair Orders -In-house - Completion

 Allows for completing PM repair orders or normal repair order using in-house resources



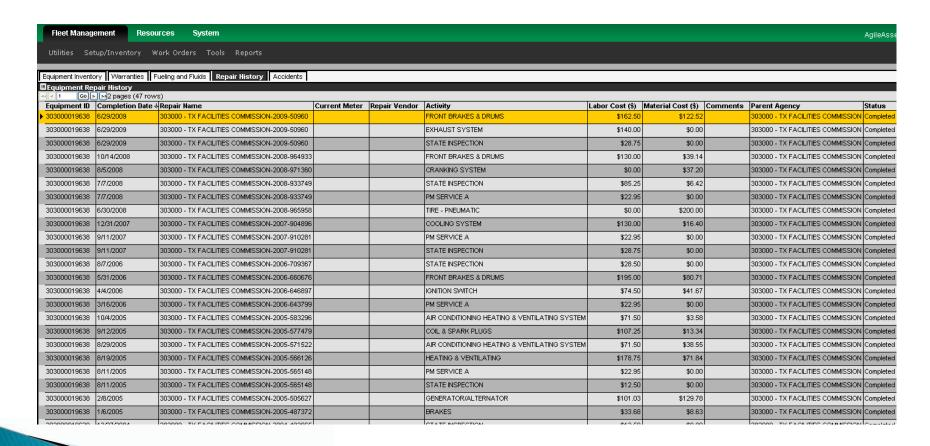
18 - Repair Orders - In-house - Completion

- Fleet Management > Work Orders > In-house Work Orders > Complete Work Orders
- Getting Started Tutorial pp. 37-40
- Exercise:
 - Identify the work orders created previously
 - Review the associated costs
 - Complete the work orders



19 - Repair History

 Allows for reviewing at any time the Repair History for a selected vehicle





19 - Repair History

- Fleet Management > Setup/Inventory > Equipment Inventory > Equipment Inventory
- Getting Started Tutorial pp. 49
- Fleet Management > Work Orders > Commercial / Inter-agency Work Orders > Create Work Order
- Fleet Management > Work Orders > In-house Work Orders > Create Work Order
- Fleet Management > Work Orders > In-house Work Orders > Work Order Progress
- Fleet Management > Work Orders > In-house Work Orders > Complete Work Order
- Getting Started Tutorial pp. 26-43

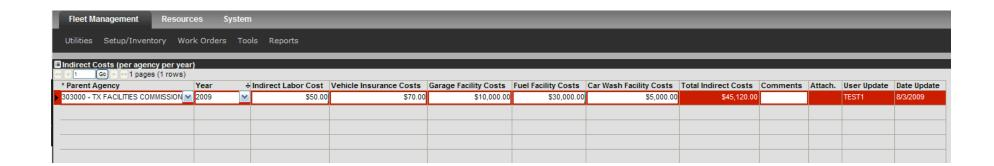
Exercise:

- Identify the equipment(s)
- Use the tab(s) or the hot link to review the repair history



20 - Indirect Costs

 Allows for capturing the annual indirect costs an agency will accrue.



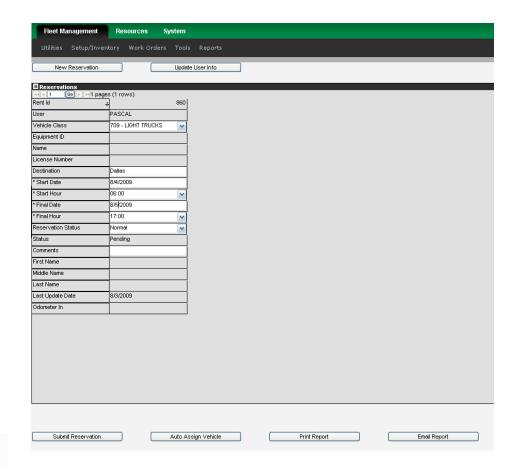
20 - Indirect Costs

- Fleet Management > Tools > Indirect Costs (per agency/year)
- Getting Started Tutorial pp. 82
- Exercise:
 - Enter your agency indirect costs for 2007 and 2008



21 - Motorpool User Reservation

Allows for reserving MotorPool vehicles





10/19/09

21 - Motorpool user Reservations

- Fleet Management > Tools > Motorpool User Reservations
- Getting Started Tutorial pp. 73-76

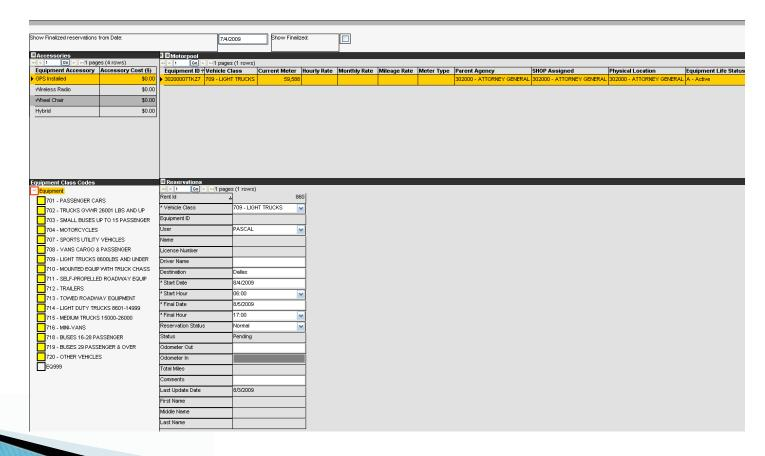
Exercise:

- Make several vehicles available in the motorpool reservation system
- Create 2 motorpool reservations for different vehicle class codes



22 - Motorpool Dispatch

 Allows for reviewing/modifying all motorpool reservations, reassigning vehicle, view equipment availability





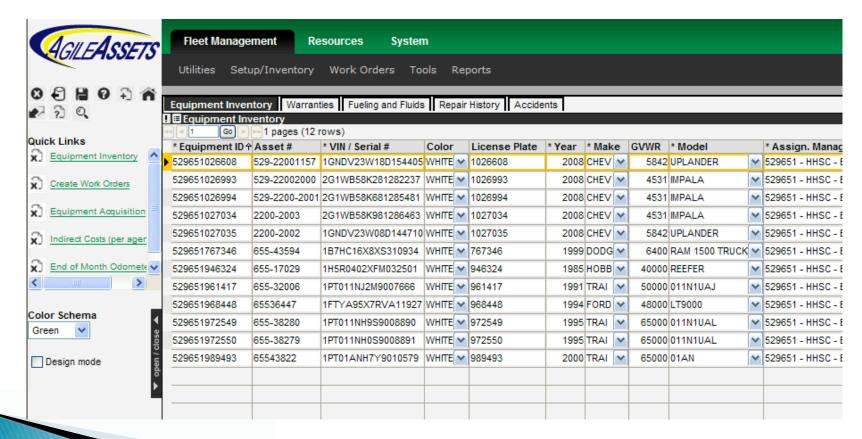
22 - Motorpool Dispatch

- Fleet Management > Tools > Motorpool Dispatch
- Getting Started Tutorial pp. 77-81
- Exercise:
 - Review existing reservation
 - Assign different vehicle to an existing reservation
 - Create new reservation



23 - Equipment Disposal

 Allows for disposing of a vehicle by entering the disposal information and changing the Equipment Life Status.





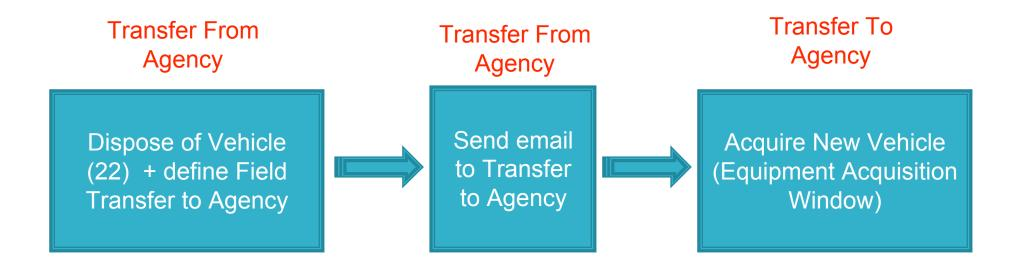
23 - Equipment Disposal

- Fleet Management > Setup/Inventory > Equipment Inventory > Equipment Inventory
- Getting Started Tutorial pp. 53-54
- Exercise:
 - Select an Equipment you wish to dispose of
 - Define the following fields:
 - Out-of-service date
 - Disposal Method
 - Disposal Comment
 - Est. Meter at Disposal
 - Disposal Date
 - Disposal Costs
 - Net Disposal Proceeds



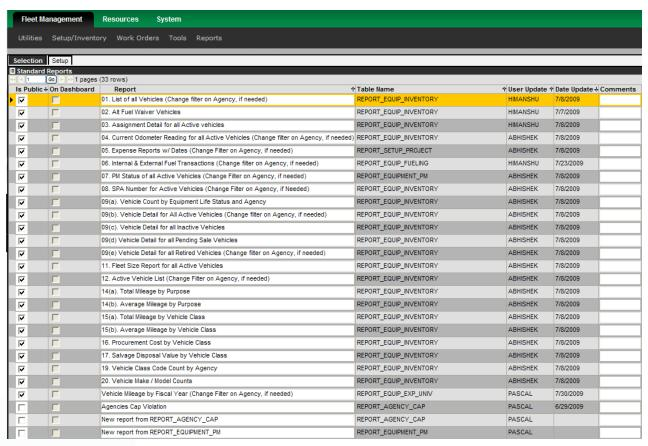
24 - Transfer Vehicle

 Business process to transfer an equipment from one agency to another (no parent child relationship).



25 - Reports - Standard

 Allows to reuse preset templates, create ad-hoc report, save your own template, make reports public...





25 - Reports - Standard

- Fleet Management > Report > Standard Reports
- Getting Started Tutorial pp. 87, 90-94
- Exercise:
 - Reuse the existing template "01. List of all Vehicles", change the filter to review your agency's vehicle.
 - Reuse the existing template "14(a). Total Mileage by Purpose", change filter to your agency and display average mileage per vehicle class in you agency.
 - Create new report to display Equipment Name,
 Model, Make and Current Meter Reading for vehicles in your agency (only active vehicles).



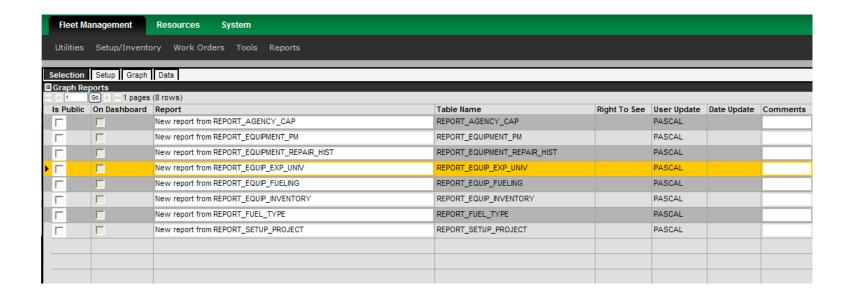
25 - Reports - Standard

- Fleet Management > Report > Standard Reports
- Getting Started Tutorial pp. 90-94
- Exercise:
 - Create new report to display Vehicle Class, Month and Year, Average Usage for the vehicles in your agency (per Vehicle Class).
 - Create new report to view the Fuel amounts and Costs for your equipment (only active) since January 2009 - only fuel types first, then incidentals
 - Create new report to view total repair costs on your vehicles by vehicle class for your agency since January 2009.



26 - Reports - Graphs

Allows for creating easily graphical reports and obtaining aggregated information



26 - Reports - Graphs

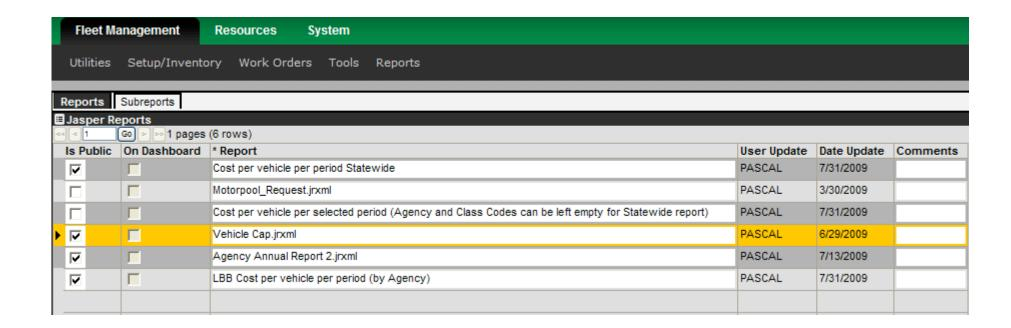
- Fleet Management > Report > Graph Reports
- Getting Started Tutorial pp. 88, 94-97
- Exercise:
 - Create new report to display the Average Usage (colored by Vehicle Class) for the months ranging between January 2008 and December 2008
 - Create a report to display an active vehicle count per vehicle class for your agency

Create a linear graph for the depreciation of one of your vehicles



27 - Reports - Jasper Reports

Allows for displaying customized report (preset) containing additional information



10/19/09

88

27 - Reports - Jasper Reports

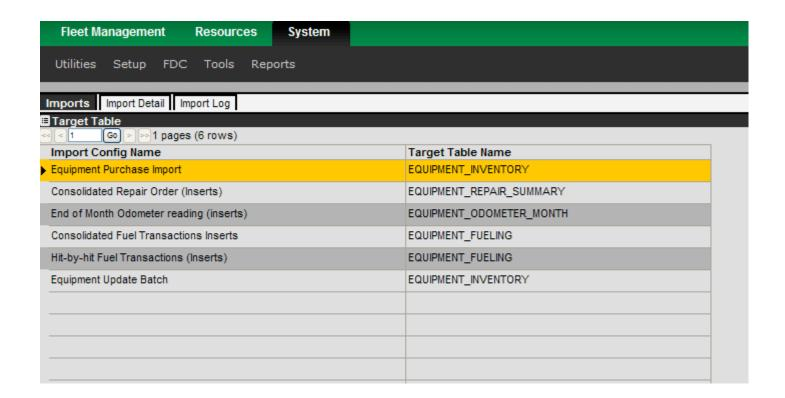
- Fleet Management > Report > Jasper Reports
- Getting Started Tutorial pp. 88-89
- Exercise:
 - Show the report "LBB Cost per Vehicle per Period (per Agency)
 - Show the report "Agency Annual Report"

Show the report "Vehicle Cap"



28 - Batching

 Allows to batching the data (for batching agencies).





28 - Batching

- System > Tools > Import Runner
- Getting Started Tutorial pp. 100-109
- Exercise:
 - Upload your files on the servers
 - Upload new vehicles
 - Update existing vehicle
 - Upload monthly repair costs
 - Upload monthly odometer readings
 - Upload fueling transactions (hit-by-hit of summary)



Questions





Congratulations



