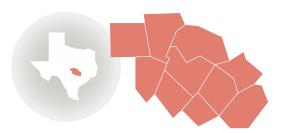
REGIONAL SNAPSHOT

CAPITAL REGION



\$174 Billion

CAPITAL REGION
GROSS DOMESTIC PRODUCT,
2020

ABOUT 10 PERCENT OF TEXAS' GDP OF \$1.8 TRILLION.

The 10-county Capital region covers about 8,600 square miles in central Texas, stretching from Llano to San Marcos and from La Grange to Georgetown.

The region has one metropolitan statistical area (MSA), the Austin-Round Rock-Georgetown MSA, which includes Bastrop, Caldwell, Hays, Travis and Williamson counties.

CAPITAL REGION COUNTIES:

BASTROP BLANCO BURNET CALDWELL FAYETTE

HAYS LEE LLANO TRAVIS WILLIAMSON

POPULATION CHANGE

The region's population grew at a very rapid pace between 2010 and 2020, led by gains of 53 percent in Hays County, 44 percent in Williamson County and 31 percent in Bastrop County.

REGION

31.5%

TEXAS

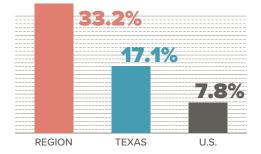
15.9%

u.s. **7 40**/n

JOBS & WAGES

About 1.2 million people are employed in the region. Regional employment rose by a whopping 33 percent between 2010 and 2020, more than four times the national growth. Technology-related industries are some of the region's most concentrated industries as measured by location quotient (LQ). An LQ of 1.25 or higher indicates the region has a competitive advantage in the industry. Technology and consulting services led regional industry job growth.

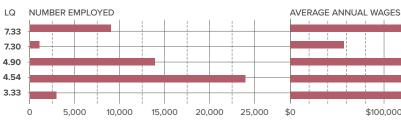
PERCENT CHANGE IN TOTAL JOBS, 2010 TO 2020



TOP INDUSTRIES BY LOCATION QUOTIENT, 2020

COMPUTER AND PERIPHERAL EQUIPMENT MANUFACTURING
INTERURBAN AND RURAL BUS TRANSPORTATION
SEMICONDUCTOR AND OTHER ELECTRONIC COMPONENT
MANUFACTURING

PROFESSIONAL AND COMMERCIAL EQUIPMENT AND SUPPLIES MERCHANT WHOLESALERS INDUSTRIAL MACHINERY MANUFACTURING



INDUSTRIES WITH LARGEST TOTAL JOBS GROWTH, 2015 TO 2020

COMPUTER SYSTEMS DESIGN AND RELATED SERVICES

MANAGEMENT, SCIENTIFIC AND TECHNICAL

CONSULTING SERVICES

BUILDING EQUIPMENT CONTRACTORS

WAREHOUSING AND STORAGE GROCERY STORES



Glenn Hegar

Texas Comptroller of Public Accounts

\$200,000